
# AREA OVERVIEW

## SOUTH KENSINGTON 04 2017 SALES REPORT



## SOLD: OCT-DEC 2017



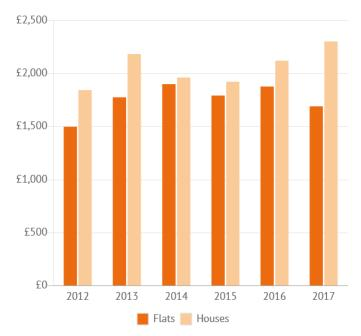




Source: LonRes - Oct-Dec 2017

### Achieved Prices by Year

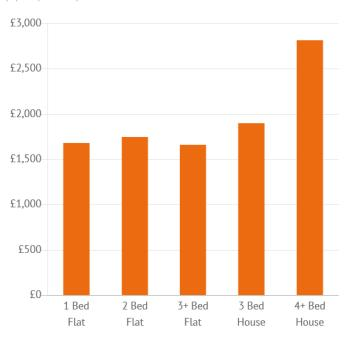






### **Achieved Prices by Property Type**

(£ per square foot)



### Source: LonRes – Oct-Dec 2017

### **Key Findings**

- Average flat prices are now 13.0% higher than they were 5 years ago, with buyers paying £194 more per square foot than they did 5 years ago.
- Achieved prices per square foot have decreased by 9.8% for flats over the last year, and have increased by 8.4% for houses.
- 13.1% of properties sold within 3 months, compared with 21.3% for the whole of Central London.
- Properties sold in the last 3 months achieved an average price of £1,964,656 for flats and £9,996,429 for houses.

## CURRENT AVAILABILITY



73%

have been on the market for over three months



50.7%

of properties on the market have been reduced in price



13.2%

Annual change in the number of available properties

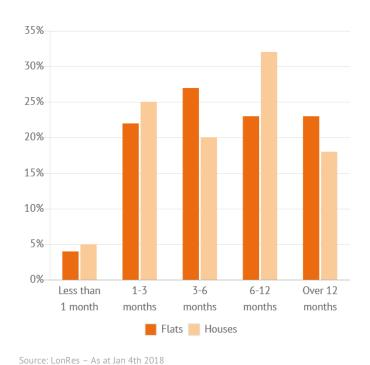


7.3%

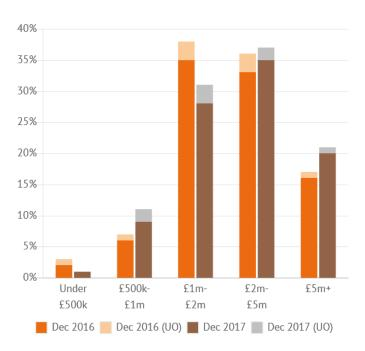
Percentage of available properties currently under offer

Source: LonRes - As at Jan 4th 2018

#### Time on the Market



#### Properties on the Market by Price Band



Source: LonRes – As at Jan 4th 2018

#### **Key Findings**

- 55.1% of properties on the market are priced at £2 million or higher.
- 47.2% of properties currently available have been on the market for more than six months.
- 7.9% of flats and 4.6% of houses on the market are currently under offer.

The information and data within this report is provided for information purposes only. If you are reproducing or redistributing LonRes content you must include a source accreditation to LonRes. LonRes information and data may not be used for commercial purposes, including using it as a basis for any other data product or service.

While we make every effort to ensure our information and data is as robust as possible we cannot guarantee its accuracy or completeness. Those looking to place reliance on LonRes content do so at their own risk. LonRes shall not be liable for any loss or damage, direct or indirect, arising from inaccuracy or incompleteness of the data or any decision made in reliance upon the data. None of the information or data within this report is intended to constitute investment advice or a recommendation to make (or refrain from making) any kind of investment decision and may not be relied on as such.