AREA OVERVIEW

FULHAM & EARLS COURT 03 2017 SALES REPORT



SOLD: JUL-SEP 2017





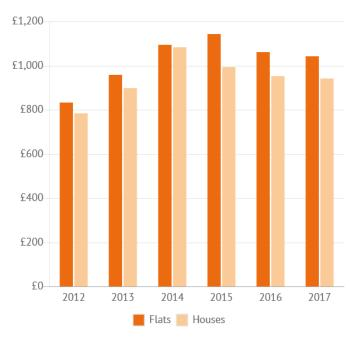




Source: LonRes - Jul-Sep 2017

Achieved Prices by Year

(£ per square foot)





Achieved Prices by Property Type

(£ per square foot)



Source: LonRes - Jul-Sep 2017

Key Findings

- Average flat prices are now 25.4% higher than they were 5 years ago, with buyers paying £211 more per square foot than they did 5 years ago.
- Achieved prices per square foot have decreased by 1.6% for flats over the last year, and have decreased by 1.2% for houses.
- 20.4% of properties sold within 3 months, compared with 20.2% for the whole of Central London.
- Properties sold in the last 3 months achieved an average price of £899,099 for flats and £1,739,333 for houses.

CURRENT AVAILABILITY



62%

have been on the market for over three months



reduced in price



25.2%

Annual change in the number of available properties

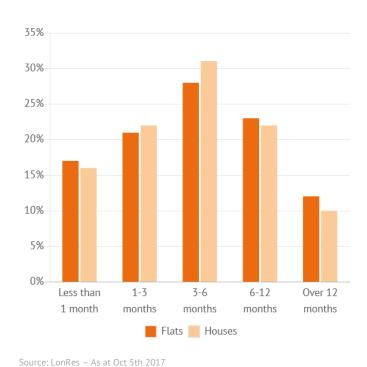


Percentage of available

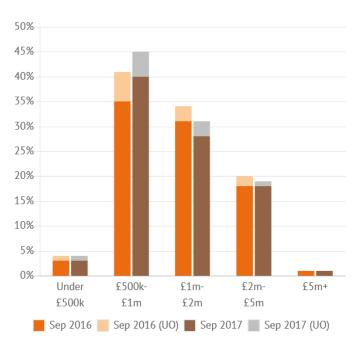
Percentage of available properties currently under offer

Source: LonRes - As at Oct 5th 2017

Time on the Market



Properties on the Market by Price Band



Source: LonRes – As at Oct 5th 2017

Key Findings

- 50.0% of properties on the market are priced at £1 million or higher.
- 33.5% of properties currently available have been on the market for more than six months.
- 10.4% of flats and 10.6% of houses on the market are currently under offer.

The information and data within this report is provided for information purposes only. If you are reproducing or redistributing LonRes content you must include a source accreditation to LonRes. LonRes information and data may not be used for commercial purposes, including using it as a basis for any other data product or service.

While we make every effort to ensure our information and data is as robust as possible we cannot guarantee its accuracy or completeness. Those looking to place reliance on LonRes content do so at their own risk. LonRes shall not be liable for any loss or damage, direct or indirect, arising from inaccuracy or incompleteness of the data or any decision made in reliance upon the data. None of the information or data within this report is intended to constitute investment advice or a recommendation to make (or refrain from making) any kind of investment decision and may not be relied on as such.